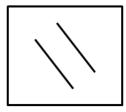
Quiz

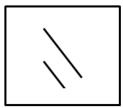
1. Circle the sets of lines below that are <u>parallel</u>:



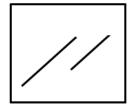








2. Circle the sets of lines below that are **NOT** parallel:



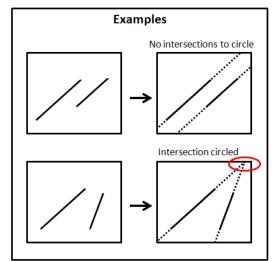


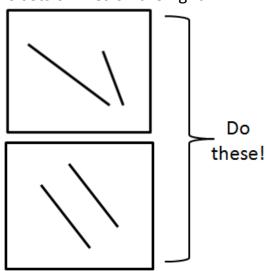






3. Using the method shown in the examples below, <u>extend the lines</u> and draw circles around any <u>intersections</u> for the two sets of lines on the right.





- 4. If two trains were running <u>parallel</u> to each other, would they be in danger of crashing into each other? Why or why not?
- 5. What type of engineer designs railways?