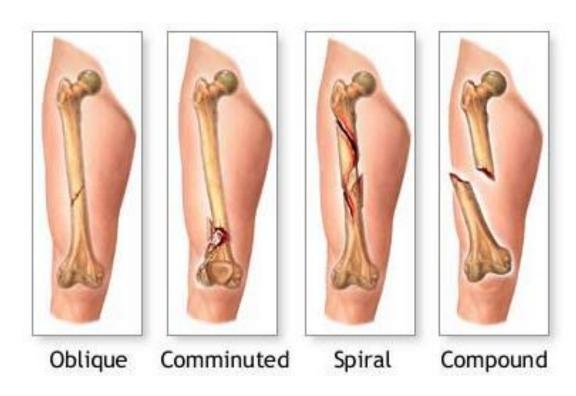
Bone Repair Challenge "Biomedical Engineering"

Bone Fractures

Many types of fractures, three common types are:

- Compression
 (usually comminuted)
- Torsion (usually spiral)
- Side impact (usually oblique or compound)





Internal Fixation

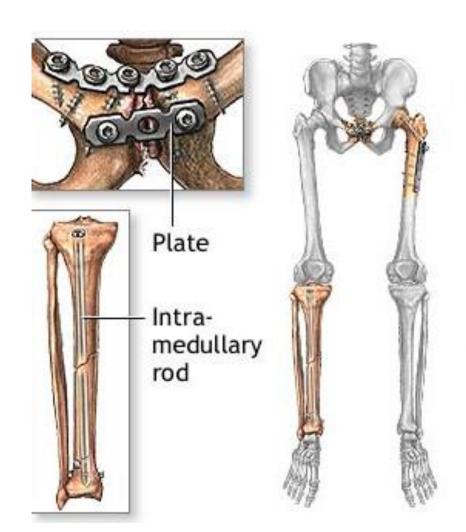
Temporary or permanent fixtures directly attached to the bone under the skin for alignment and support.

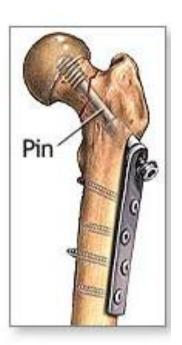
- pins
- rods
- nails

- screws
- wires
- grafting

Internal Fixation

To determine the best repair technique, the break type and location are considered







Example

Spiral fracture-torsion break

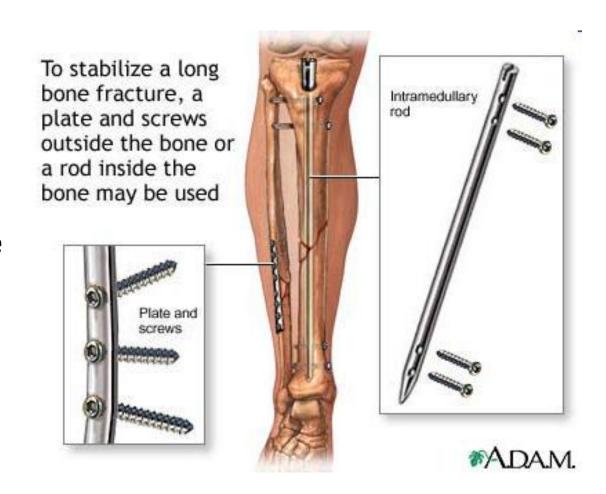


Tibia and fibula broken while skiing and repaired with a rod and pins.

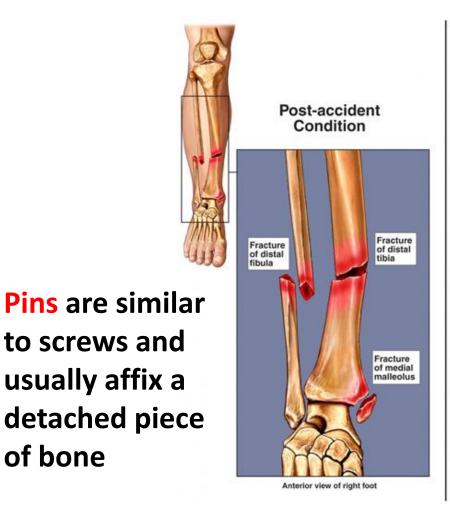


Example: Rods, Plates and Screws

- Rods are used for alignment and support of long and large bones
- Plates hold together loose pieces of bone and support smaller bones
- Screws hold plates and rods in place



Example: Rods, Screws and Pins



to screws and

usually affix a

of bone

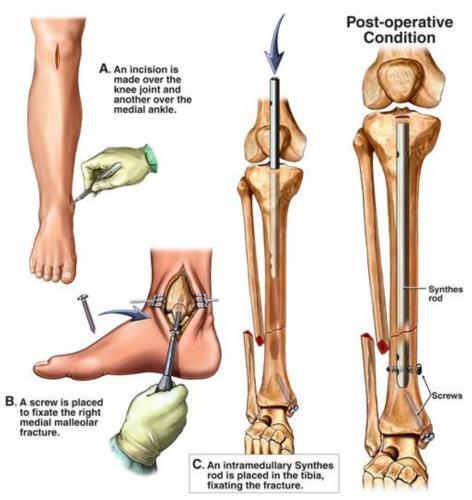


Image source: Medical illustration copyright © 2009 Nucleus Medical Art. All rights reserved. www.nucleusinc.com; http://catalog.nucleusinc.com/generateexhibit.php?ID=166&ExhibitKeywordsRaw=&TL=&A=2 Used with permission.

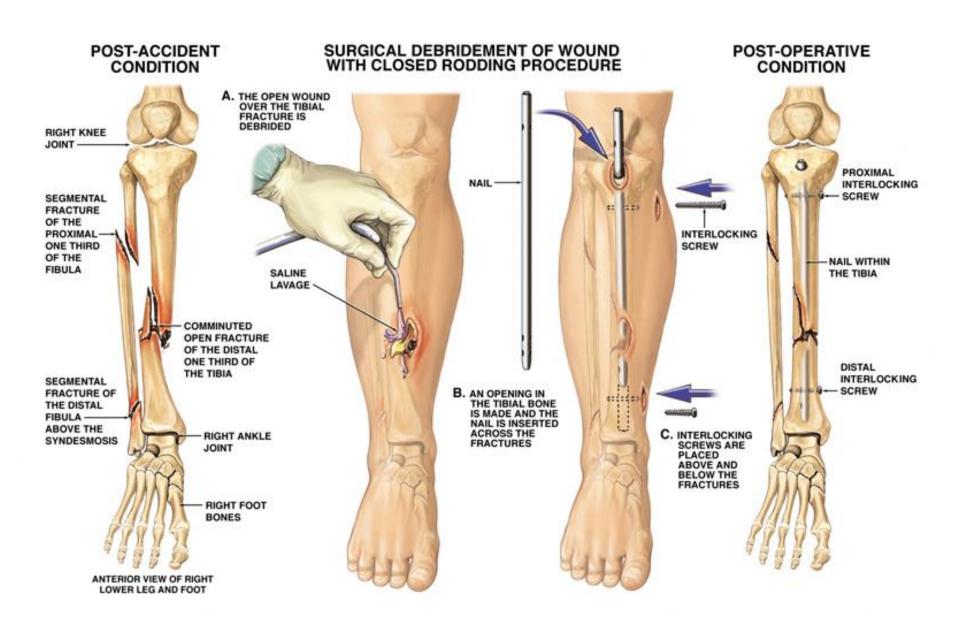
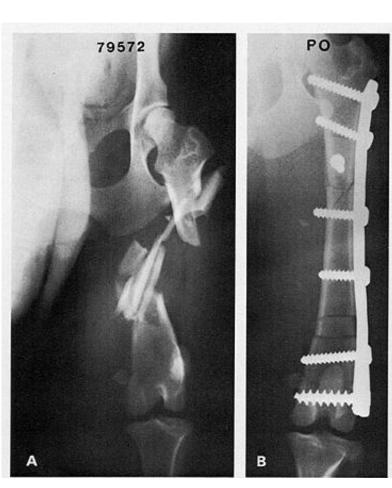


Image source: Medical illustration copyright © 2009 Nucleus Medical Art. All rights reserved. www.nucleusinc.com Used with permission.

More Plates and Screws

X-ray example of shattered dog femur that was repaired with a plate and seven screws





Bone Grafting Example

A hip bone graft is used to fill a gap in a broken dog's bone



Medical Implant Materials

- Bone is an amazing material: strong and flexible
- Most human-made materials that are strong are also brittle
- To be accepted by the body and not cause other problems, the materials for rods, pins, screws and plates must also be biocompatible.
- Engineers design materials especially for medical implants that are made of:
 - Surgical stainless steels
 (blends of nickel, chrome and molybdenum)
 - Titanium alloys
 - Polymers



Your Design Challenge

- You will engineer a device to support the broken bone throughout healing.
- Your device will be tested in the same way the bone was broken. Can you make it stronger?
- Things to consider:
 - Strong?
 - Minimally invasive?
 - Compatible?
 - Inexpensive?
 - Ease of implementation?