Teach Engineering STEM Curriculum for K-12

Pulleys and the Pyramids







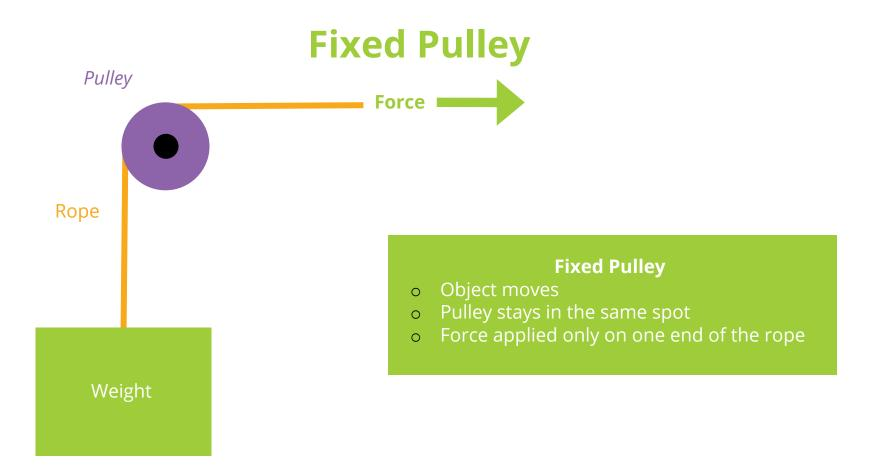




What is a pulley?

- A pulley is a wheel
- A pulley uses rope that goes around the wheel
- The rope attaches to objects
- The other end of the rope has a force applied
 - Applied force is a push or a pull

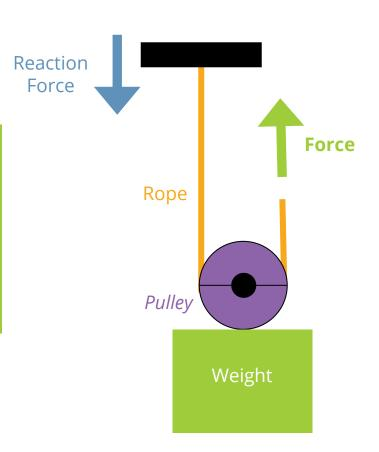




Movable Pulley


Movable Pulley

- o Pulley is attached to object
- Pulley and object move together
- o Rope is attached to something that does not move
- o Force applied to other end of rope

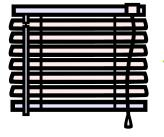


Who has seen pulleys?

...Pulleys are all around us...







Window shades and blinds

Flagpole




More examples

Sails and fishing nets



O O N - 1 - 0 . 0

Cranes



Clothes lines

Gym training equipment

Rock climbing gear

Why use pulleys?

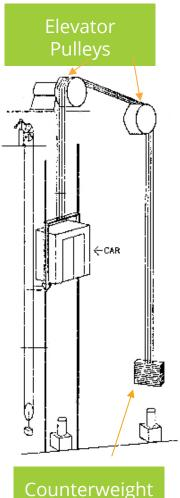
- Makes lifting things easier
- Pulleys redirect force



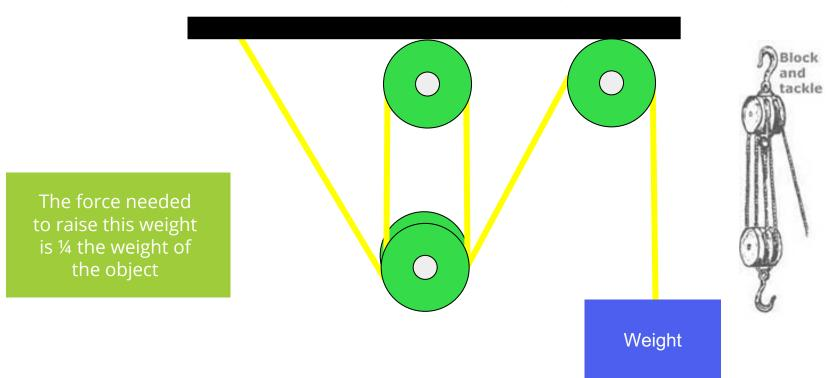
- Enables us to use gravity to help us (is it usually easier to pull down to life something up)
- Using several pulleys reduces the force required to lift an object
 - We have to use more rope and make the rope go further
 - Mechanical Advantage: More distance traveled, but less force required

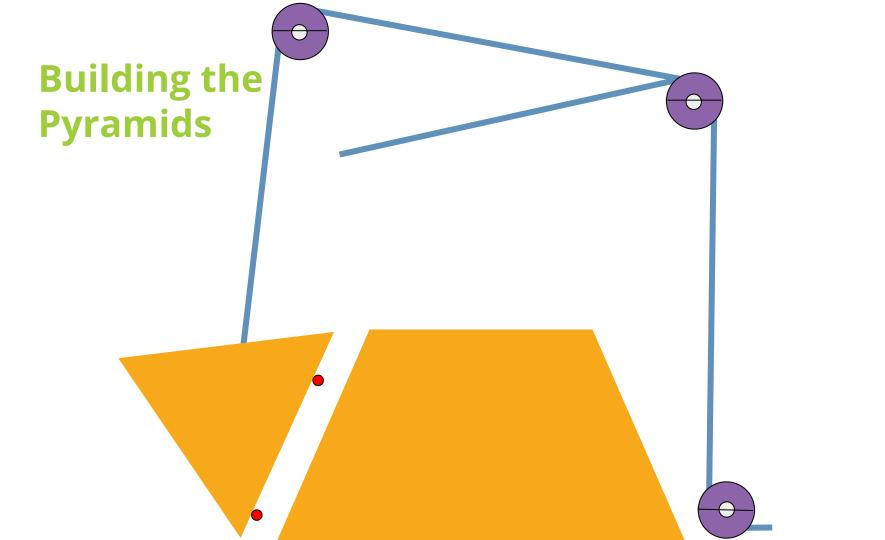
Using Gravity

- Easier to pull down than up
- Elevators use gravity
 - Counterweight on the other side of the cable
 - Gravity already applying force on counterweight
 - Less powerful motor required



System of Pulleys





Vocabulary & Definitions

Force: A push or a pull on an object

Fixed pulley: A pulley attached to a fixed point with the rope attached to the object

Movable pulley: A pulley attached to the object itself, with one end of the rope attached to a fixed point

Redirect force: To change the direction of a push or pull to gain advantage over a task

Mechanical advantage: The advantage gained by using simple machines; trading distance for force

References

- Drawing of block and tackle (right) is Copyright © U.S. Department of Transportation, Federal Highway Administration, Handtools for Trailwork, http://www.fhwa.dot.gov/environment/fspubs/05232810/page16.htm
- Photo of Giza pyramid (right) is Copyright © National Library of Medicine, Profiles in Science, The Wilbur A. Sawyer Papers, http://profiles.nlm.nih.gov/LW/B/B/D/Y/
- Photo of crane (right) is Copyright © NASA, Nightglow, Interesting Vehicles, http://nightglow.gsfc.nasa.gov/vehicles.html
- Drawing of mine elevator (right) is Copyright © U.S. Department of Labor, Mine Safety and Health Administration, http://www.msha.gov/S&HINFO/TECHRPT/HOIST/PAPER4.HTM
- The photo of an unguarded belt and pulley (right) is Copyright © U.S. Department of Labor, OSHA, http://www.osha.gov/SLTC/woodproducts/pulley.html.
- The hand and pulley photograph (right) is Copyright © Denise Carlson, ITL Program, College of Engineering and Applied Science, University of Colorado at Boulder. Used with permission.
- Pulley concept drawings are Copyright © ITL Program, College of Engineering and Applied Science, University of Colorado at Boulder.
- The rest of the images are Copyright © 2004 Microsoft Corporation, One Microsoft Way, Redmond, WA 98052-6399 USA. All rights reserved.











